

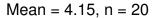
SMP XXX Sample Report

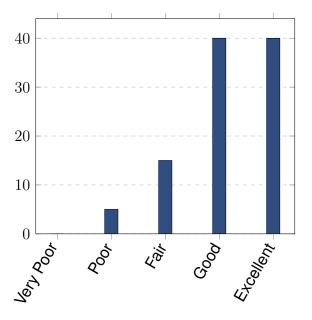
Sample Term

Response rate: 20/30=66.6%

Please rate the overall quality of this course

Label	Count	Percent	Cumulative Pct.
1 - Very Poor	0	.0%	.0%
2 - Poor	1	5.0%	5.0% 🛨
3 - Fair	3	15.0%	5.0% <u>+</u> 20.0% g
4 - Good	8	40.0%	ق %0.00
5 - Excellent	8	40.0%	100.0%





Compared to other courses you have taken at a university or college, how effective was this course in helping you understand the topics presented?

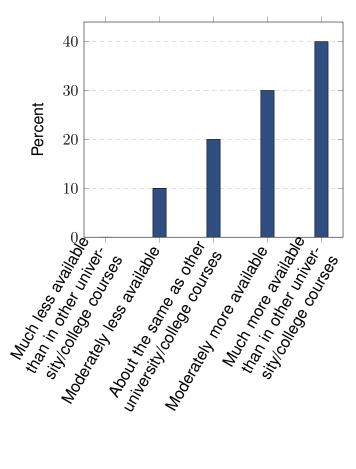
Label	Count	Percent	Cumulative Pct.	
1 - Other courses have been much more effective	0	.0%	.0%	30
2 - Other courses have been somewhat more effective	1	5.0%	5.0%	<u>ا</u> 10
3 - This course was the same as other courses	5	25.0%	30.0%	
4 - This course was somewhat more effective	7	35.0%	65.0%	Other Courses have be come of the course of
5 - This course was much more effective than other courses	7	35.0%	100.0%	Other Sources of the source of

Mean =
$$4.00$$
, n = 20



Compared to other courses you have taken at a university or college, how available was your: Instructor to you?

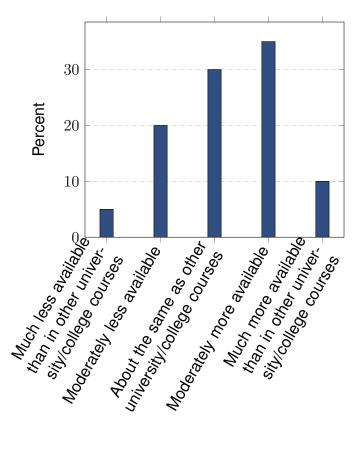
Label	Count	Percent	Cumulative Pct.
1 - Much less available than in other univer- sity/college courses	0	.0%	.0%
2 - Moderately less available	2	10.0%	10.0%
3 - About the same as other univer-sity/college courses	4	20.0%	30.0%
4 - Moderately more available	6	30.0%	60.0%
5 - Much more available than in other univer- sity/college courses	8	40.0%	100.0%



Mean = 4.00, n = 20

Compared to other courses you have taken at a university or college, how available was your: Classmates to you?

Label	Count	Percent	Cumulative Pct.
1 - Much less available than in other univer- sity/college courses	1	5.0%	5.0%
2 - Moderately less available	4	20.0%	25.0%
3 - About the same as other univer- sity/college courses	6	30.0%	55.0%
4 - Moderately more available	7	35.0%	90.0%
5 - Much more available than in other univer- sity/college courses	2	10.0%	100.0%



Mean = 3.25, n = 20

In general, how useful was each activity for helping you learn the course material?

	Individual Projects/ Assign- ments	Readings	Quizzes / Tests	Group Projects / Assign- ments
1 - Not useful at all	.0%	.0%	.0%	.0%
2 - Slightly useful	15.0%	.0%	5.0%	10.0%
3 - Moderately useful	20.0%	15.0%	20.0%	20.0%
4 - Very useful	30.0%	35.0%	35.0%	25.0%
5 - Extremely useful	35.0%	50.0%	40.0%	45.0%
	Mean = 3.85	Mean = 4.35	Mean = 4.10	Mean = 4.05
	n = 20	n = 20	n = 20	n = 20

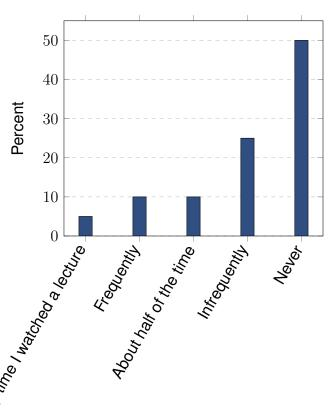
In general, how useful was each activity for helping you learn the course material?

	Video Lectures	Discussion Forums	Live Sessions
1 - Not useful at all	.0%	5.0%	.0%
2 - Slightly useful	20.0%	20.0%	10.0%
3 - Moderately useful	20.0%	20.0%	20.0%
4 - Very useful	30.0%	20.0%	25.0%
5 - Extremely useful	30.0%	35.0%	45.0%
	Mean = 3.70	Mean = 3.60	Mean = 4.05
	n = 20	n = 20	n = 20

How often did you experience technical problems while viewing course lectures? This can include problems with the audio quality, video streaming, subtitles, etc

Label	Count	Percent	Cumulative Pct.
1 - Every time I watched a lecture	1	5.0%	5.0%
2 - Frequently	2	10.0%	15.0%
3 - About half of the time	2	10.0%	25.0%
4 - Infrequently	5	25.0%	50.0%
5 - Never	10	50.0%	100.0%

Mean = 4.05, n = 20



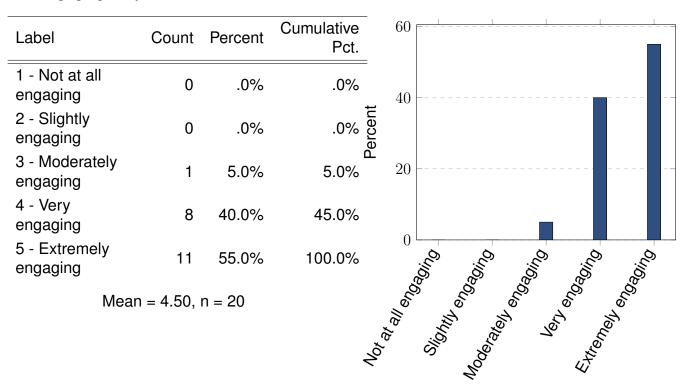
To what extent did you get adequate tech support for this course when you needed it?

Label	Count	Percent	Cumulative Pct.		50			<u> </u>		
1 - Never got adequate support	1	10.0%	10.0%	ent	40 30					
2 - Rarely got adequate support	1	10.0%	20.0%	Percent	20					
3 - Sometimes got adequate support	1	10.0%	30.0%		10					
4 - Often got adequate support	2	20.0%	50.0%	Jos. 904 905.	,/s 9/,	melines got adea, subport	7,0000s 91,	Amays of age subport	, 1000/15 et.	Š
5 - Always got adequate support	5	50.0%	100.0%	704 40kg	8065 105	104 3060LS	70's 70'30's	% 30° 40°	900s.	
Mea	n = 3.90,	n = 10	Ş		Rarell	Sometimes got adequate support		Almays 901 acc		

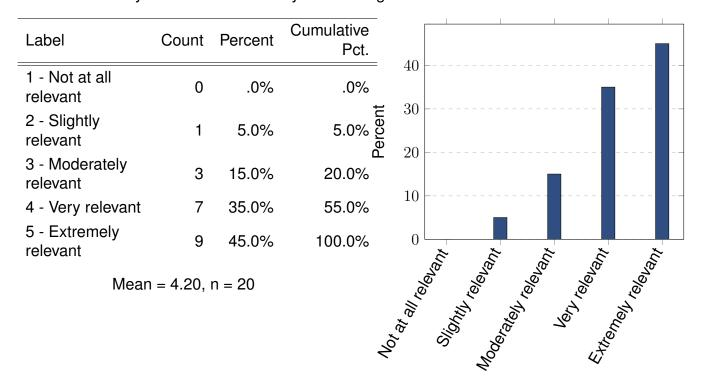
Overall, how difficult was this course?

Label	Count	Percent	Cumulative Pct.	60
1 - Not at all difficult	2	10.0%	10.0%	40
2 - Slightly difficult	3	15.0%	Percent Percent	40
3 - Moderately difficult	12	60.0%	85.0%	20
4 - Very difficult	2	10.0%	95.0%	
5 - Extremely difficult	1	5.0%	100.0%	
Mean	= 2.85,	n = 20		Signy officut Signy officut Vez officut Tremey officut
			÷	Moorata difficut Signty difficut Vay difficut Estranay difficut

How engaging did you find this course?



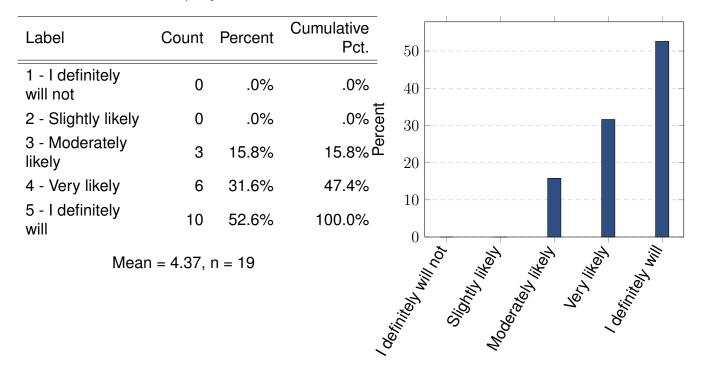
How relevant did you find the course to your career goals?



How likely are you to recommend this particular course to someone else?

1 - I definitely will not	Label	Count	Percent	Cumulative Pct.	60
4 - Very likely 6 30.0% 35.0% 20 5 - I definitely will 13 65.0% 100.0%	-	0	.0%		
4 - Very likely 6 30.0% 35.0% 20 5 - I definitely will 13 65.0% 100.0%	2 - Slightly likely	0	.0%	.0% ent	40
4 - Very likely 6 30.0% 35.0% 5 - I definitely will 13 65.0% 100.0%	•	1	5.0%	5.0% &	
will 13 65.0% 100.0%	4 - Very likely	6	30.0%	35.0%	20
Mean = 4.60, n = 20	•	13	65.0%		0
	Mean	= 4.60,	n = 20		

Based on your experiences with all of the SMP courses you have taken so far, how likely are you to recommend the SMP program to others?



What are all of the ways you heard about this program?

	Count	Percent
Email from the University of Illinois	3	17.6%
University of Illinois Blog	2	11.8%
Email from Coursera	2	11.8%
Google/Search Engine	4	23.5%
Facebook	1	5.9%
Twitter	0	.0%
YouTube	0	.0%
LinkedIn	2	11.8%
Word of Mouth	2	11.8%
Other	0	.0%
Other - Write In	2	11.8%

Why did you find the quality of this course to be poor?

What problems did you experience with the lectures?

Why did you find this course to be difficult?

What was one thing you found most helpful in this course?

What was one thing you found least helpful in this course?

Are there any other comments about Sample Course that you would like to share with us?

Why did you decide to take this program/degree/certificate online at Illinois?

What are all of the ways you heard about this program? Other - Write In